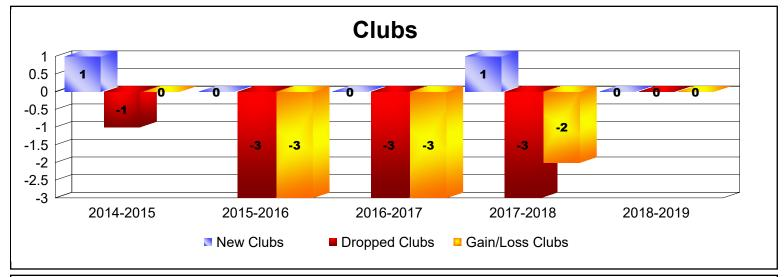
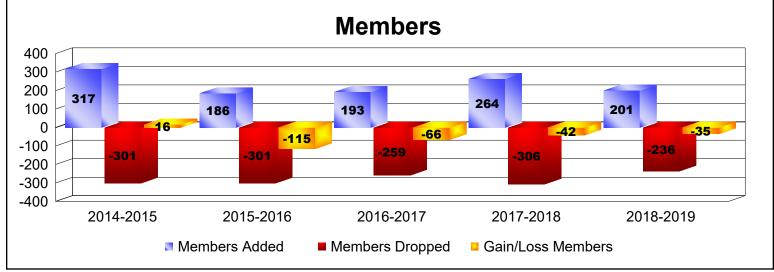
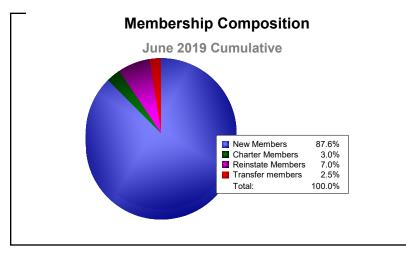
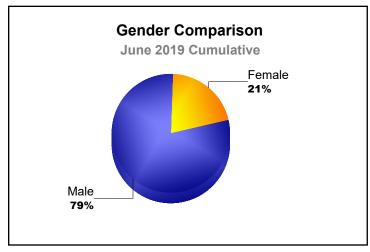
District 4 A1 As of June 2019 Cumulative

Year	New Clubs	Dropped Clubs	Gain/ Loss Clubs	New Members	Charter Members	Reinstate Members	Transfer Members	Total Member Added	Total Members Dropped	Gain/ Loss Members
2014-2015	1	-1	0	229	60	5	23	317	-301	16
2015-2016	0	-3	-3	148	4	16	18	186	-301	-115
2016-2017	0	-3	-3	154	2	20	17	193	-259	-66
2017-2018	1	-3	-2	187	49	16	12	264	-306	-42
2018-2019	0	0	0	176	6	14	5	201	-236	-35
Average	0	-2	-2	179	24	14	15	232	-281	-48









MBR0065 Page 1 of 1 10/23/2019 1:29:16PM